Efficient and environmentally friendly microwave-assisted synthesis of catalytically active magnetic metallic Ni nanoparticles

Alessio Zuliani, Alina M. Balu, and Rafael Luque*

Departamento de Química Organica, Universidad de Cordoba, Edificio Marie-Curie (C-3), Ctra Nnal IV, Km 396, Cordoba, Spain

Corresponding Author: q62alsor@uco.es (R.Luque)

KEYWORDS: Microwave chemistry, Nickel, magnetic nanoparticles, heterogeneous catalysis, benzyl phenyl ether

ABSTRACT

Pure magnetic metallic nickel was synthesized by a simple and fast microwave-assisted method using a monomode microwave reactor. Nickel chloride was employed as metal precursor, while an environmental-friendly mixture of ethylene glycol and ethanol was simultaneously used as solvent and reducing agent. The parameters combination, for the occurrence of the reaction, of the mixture molar fraction and the metal precursor concentration was developed. The influence of the temperature and the time of the irradiation was investigated. The best performance (71% yield) was achieved at 250°C in 5 minutes of microwave irradiation. The phase and the morphology of the metal were analyzed by X-ray diffraction (XRD), scanning emission microscopy (SEM) and transmission electron microscopy (TEM) while the surface area was determined by nitrogen physisorption. The material exhibited a strong magnetic behavior. The metallic Nickel showed high catalytic activity for the hydrogenolysis of benzyl phenyl ether, a lignin model compound, in a microwave-assisted environmental-friendly reaction.

INTRODUCTION

Magnetic nanostructured materials have attracted significant interest due to their technical application in several fields including optoelectronics, magnetics, catalysis, biologic engineering, information storage and photovoltaic technology.¹⁻³Nickel nanoparticles are particularly emerging for their unique characteristics such as high magnetism, high surface area, large surface energy, excellent chemical stability, low melting point, resource-richness, and low cost.^{4,5} Several techniques for the synthesis of Nickel materials, including thermal decomposition, pulsed laser ablation, sputtering and metal vapor condensation have been extensively reported in literature.⁶⁻⁹ However, only a few reports on the synthesis of pure Ni magnetic nanoparticles are available.¹⁰⁻¹² Microwave-assisted reactions emerged as alternative reaction media to conduct catalytic processes and importantly in nanomaterials synthesis due to associated advantages of the technique that include the possibility to obtain higher yields, different selectivities, as well as the potential to accomplish reactions/chemistries that generally do not take place under conventional heating conditions.¹³⁻¹⁵

Based on our experience in microwave chemistry for the design of nanomaterials and nanoparticle systems,¹⁶⁻²⁰ herein we disclose a simple, efficient and environmentally friendly unprecedented synthesis of magnetic metallic Nickel (denoted as MMN) under microwave-assisted conditions, employing a mixture of ethylene glycol (EG) and ethanol, and NiCl₂ as metal precursor. The so-produced Nickel nanoparticles were used as heterogeneous catalyst for the hydrogenolysis of benzyl phenyl ether (BPE), a commonly used lignin model compound.^{21,22}

RESULTS AND DISCUSSION

PXRD pattern of MMN is shown in Figure 1. The peaks at $44,5^{\circ}$, $51,9^{\circ}$ and $76,4^{\circ}$ can be respectively indexed to the (111), (200) and (220) diffraction planes, from a face-centered cubic structure (Fm-3m) of pure metallic Nickel. No other distinctive diffraction peaks indicate high purity and crystallinity of the samples. The XRD pattern showed a strong diffraction peak at (111) and the ratio of intensity of the (111) to (200) peak is 3.068.

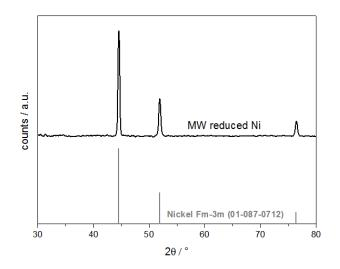


Figure 1. Powder X-ray diffraction of the MMN.

Figure 2 shows SEM and TEM images of the Nickel nanoparticles synthesized. No specific description of the shape and the size of the particles was possible to define; nevertheless, most of the particles were in the form of spheres of approximately 200-500 nm of diameter. EDS analysis showed no relevant material adsorbed on the surface (95,65% wt Ni, Table S1).




Figure 2. SEM and TEM images of the MMN.

The nitrogen absorption/desorption and pore size distribution revealed a non-porous material with a surface area of $< 5 \text{ m}^2/\text{g}$. The magnetic mass susceptibility of the precipitate was determined to be 442·10⁻⁶ m³ Kg⁻¹ at room temperature, close to that of pure maghemite (*ca.* 500·10⁻⁶ m³ Kg⁻¹).²³ These findings indicate that a strong magnetic phase (Figure S1) could be created for metallic nickel under the proposed microwave reaction conditions, truly unprecedented in previous literature work.

The formation of the MMN was found to be a process depending on different variables. Specifically, the concentration of NiCl₂ (therefore Ni^{2+} concentration), the molar fraction of the

ethylene glycol-ethanol solution, the irradiation time and the temperature were investigated. Table 1 summarizes the most relevant experiments (for a more detailed list of the experiments, see Table S2). The optimum yield (71%) was obtained with 0.031 molar concentration of NiCl₂, in a mixture of 2.5 mL of 0.904 molar fraction of EG-EtOH, at 250°C with an irradiation time of 5 minutes. The formation of the metallic precipitate was observed at a concentration of Ni²⁺ ions up to 0.182 mol L⁻¹ and an EG molar fraction between 0.85 and 0.97.

[Ni2+] (mol L-1)	Time (min)	T (°C)	EG (Xi)	Yield (%)
Increasing reaction time				
0.031	20	200	0.904	24
0.031	30	200	0.904	22
0.031	60	200	0.904	30
Varying mixture compos	ition			
0.031	5	200	0.846	20
0.031	5	200	0.865	9
Increasing reaction temp	erature			
0.031	5	220	0.904	26
0.031	5	230	0.904	34
0.031	5	240	0.904	44
0.031	5	250	0.904	71
Increasing metal precurs	or concentration			
0.072	20	210	0.904	8
0.110	20	210	0.904	6
0.182	20	210	0.904	4

Table 1 Most significant trials varying different reaction parameters

The yield of the reaction was strongly dependent on temperature, but less influenced by the reaction time. The minimum values of temperature and time for the formation of the metal precipitate were 180°C and 5 minutes irradiation, respectively.

As this work was aiming to a fast and simple reaction (with time found as low-influencing parameter), one-hour of irradiation was chosen as a limit. The upper limit of 250°C was forced by a safe pressure limit. Figure 3 represents the combination of the parameter of Ni²⁺ ion

concentration and solution composition for the formation of MMN. After extensive optimization, the MMN was obtained if the parameters matched a point inside the grey rectangle.

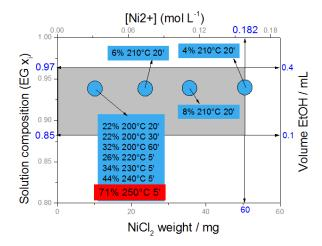
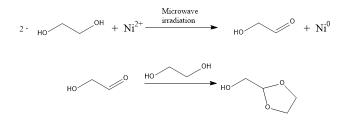


Figure 3. Schematic representation of the occurrence of the reaction depending on the nickel ion concentration and mixture composition. Best results are in the blue boxes where the yield, the reaction temperature and the time of reaction are reported.

The reduction of Ni²⁺ could be attributed to the action of EG as a reducing agent. Miller et al. purposed a reaction mechanism for the oxidation of different terminal diols employing an oxoammonium salt as oxidizing agent: the diol is oxidized to the corresponding aldehyde, which is immediately converted by protection of the aldehyde group with the same diol.²⁴ The overall reduction reaction is illustrated in Scheme 1.


Scheme 1. Proposed reaction scheme of the reduction of Nickel via microwave-assisted synthesis.



GC-MS analysis of the solution after the production of MMN demonstrate the presence of 1,3-Dioxolane-2-methanol (Figure S2), confirming the purposed mechanism. As the reaction was found to be possible at specific temperature and pressure, ethanol was likely increasing the penetration depth of the MWs irradiation, and lowering the bubble point of the mixture, therefore increasing vapor pressure. A simulation made with PRO/II software (Invensys System Inc.) at 70 psi showed a decreasing of the bubble point down to 185-220°C considering the EG molar fraction between 0.85-0.97, instead of 260°C of the pure EG. Similar results were obtained substituting EtOH with water and isopropanol, where still the MMN was successfully produced. Without this condition, the production of MMN would have requested hardly condition to occur, primarily the addition of other chemicals and longer time.²⁵⁻²⁷

Catalytic test of the hydrogenolysis of BPE, described in Scheme 2, were performed under microwave irradiation at 230°C employing isopropanol as green solvent and H donor.

Scheme 2. Hydrogenolysis of Benzyl Phenyl Ether.



Blank runs, in the absence of catalyst, showed no BPE hydrogenolysis under the investigated conditions. Best results were obtained after 45 mins of irradiation, for which a conversion of BPE of 24%, compared to the conversion of 43% obtained with commercial 5% Pd/C. The nanoparticles were stable and reusable under the investigated conditions, allowing a conversion of BPE of 21% after 5 cycles of 45 mins of irradiation each one. Despite the palladium catalyst exhibiting higher catalytic activity, the MMN possess extremely competitive characteristic such as easy and rapid synthesis being cost competitive due to reduced reagents costs (Pd vs Ni). For a detailed list of the results, please see Table S3.

CONCLUSIONS

In conclusion, pure metallic Nickel was prepared under a simple microwave-assisted hydrothermal method using a specific combination of NiCl₂, ethylene glycol and ethanol. The ethylene glycol act as both solvent and reducing agent. The temperature was the most influencing factor for the yield of the reaction, while the reaction time was found to be less relevant under the investigated conditions.

Due to its simple, low-toxicity and efficient features, this new methodology could track ways to large-scale productions of Ni nanoparticles as possible alternative to maghemite/magnetite nanoparticles. In fact, despite γ -Fe₂O₃ is nowadays widely used in industry, its production is still long and quite toxic.²⁸

Furthermore, this work is a first example of employing the metallic Nickel produced with the microwave-assisted technique in the hydrogenolysis of BPE. The observed results offer a potential in a large number of green and fast hydrogenolysis as well as hydrogenation reactions that will be reported in due course.

Supporting Information. Additional materials characterizations and detailed experimental section.

Notes

The authors declare no competing financial interest.

ACKNOWLEDGMENTS

This project has received funding from the European Union's Horizon 2020 research and innovation Programme under the Marie Skłodowska-Curie grant agreement No 721290. This publication reflects only the author's view, exempting the Community from any liability. Project website: <u>http://cosmic-etn.eu/</u>

REFERENCES

- Laurent, S.; Forge, D.; Port, M.; Roch, A.; Robic, C.; Elst, L. V.; Muller, R. N., Magnetic Iron Oxide Nanoparticles: Synthesis, Stabilization, Vectorization, Physicochemical Characterizations, and Biological Applications. *Chemical Reviews* 2008, 108 (6), 2064-2110. DOI: 10.1021/cr068445e
- (2) Liu, Z. L.; Miao, F.; Hua, W.; Zhao, F., Fe₃O₄ Nanoparticles: Microwave-assisted Synthesis and Mechanism. *Materials Letters* 2012, 67 (1), 358-361. DOI: 10.1016/j.matlet.2011.09.095

- (3) Molina, M.; Asadian-Birjand, M.; Balach, J.; Bergueiro, J.; Miceli, E.; Calderon, M.,
 Stimuli-responsive Nanogel Composites and their Application in Nanomedicine. *Chemical Society Reviews* 2015, 44 (17), 6161-6186. DOI: 10.1039/C5CS00199D
- (4) Liu, Y. Y.; Jiang, H. L.; Zhu, Y. H.; Yang, X. L.; Li, C. Z., Transition Metals (Fe, Co, and Ni) Encapsulated in Nitrogen-doped Carbon Nanotubes as Bi-functional Catalysts for Oxygen Electrode Reactions. *Journal of Materials Chemistry A* 2016, 4 (5), 1694-1701. DOI: 10.1039/C5TA10551J
- (5) Yao, Y. J.; Chen, H.; Lian, C.; Wei, F. Y.; Zhang, D. W.; Wu, G. D.; Chen, B. J.; Wang, S. B., Fe, Co, Ni Nanocrystals Encapsulated in Nitrogen-doped Carbon Nanotubes as Fenton-like Catalysts for Organic Pollutant Removal. *Journal of Hazardous Materials* 2016, 314, 129-139. DOI: 10.1016/j.jhazmat.2016.03.089
- (6) Ghatak, A.; Khan, S.; Roy, R.; Bhar, S., Chemoselective and Ligand-free Synthesis of Diaryl Ethers in Aqueous Medium Using Recyclable Alumina-supported Nickel Nanoparticles. *Tetrahedron Letters* 2014, 55 (51), 7082-7088. DOI: 10.1016/j.tetlet.2014.10.144
- (7) Long, F.; Zhang, Z. H.; Wang, J.; Yan, L.; Zhou, B. W., Cobalt-nickel Bimetallic Nanoparticles Decorated Graphene Sensitized Imprinted Electrochemical Sensor for Determination of Octylphenol. *Electrochimica Acta* 2015, 168, 337-345. DOI: 10.1016/j.electacta.2015.04.054
- (8) El-Nagar, G. A.; Derr, I.; Fetyan, A.; Roth, C., One-pot synthesis of a high performance chitosan-nickel oxyhydroxide nanocomposite for glucose fuel cell and electro-sensing applications. Applied Catalysis B-Environmental 2017, 204, 185-199. DOI: 10.1016/j.apcatb.2016.11.031

- (9) Ramezanalizadeh, H.; Manteghi, F., Mixed Cobalt/Nickel Metal-Organic Framework, an Efficient Catalyst for One-pot Synthesis of Substituted Imidazoles. *Monatshefte Fur Chemie* 2017, 148 (2), 347-355. DOI: 10.1007/s00706-016-1776-9
- (10) Barakat, N. A. M.; Kim, B.; Kim, H. Y., Production of Smooth and Pure Nickel Metal Nanofibers by the Electrospinning Technique: Nanofibers Possess Splendid Magnetic Properties. *Journal of Physical Chemistry C* 2009, 113 (2), 531-536. DOI: 10.1021/jp805692r
- (11) Donegan, K. P.; Godsell, J. F.; Tobin, J. M.; O'Byrne, J. P.; Otway, D. J.; Morris, M. A.;
 Roy, S.; Holmes, J. D., Microwave-assisted Synthesis of Icosahedral Nickel Nanocrystals.
 Crystengcomm 2011, 13 (6), 2023-2028. DOI: 10.1039/C0CE00759E
- (12) Guo, H.; Pu, B. X.; Chen, H. Y.; Yang, J.; Zhou, Y. J.; Bismark, B.; Li, H. D.; Niu, X. B., Surfactant-assisted Solvothermal Synthesis of Pure Nickel Submicron Spheres with Microwave-absorbing Properties. *Nanoscale Research Letters* 2016, 11, 16. DOI: 10.1186/s11671-016-1562-y
- (13) Kappe, C. O.; Dallinger, D., Controlled Microwave Heating in Modern Organic Synthesis:
 Highlights from the 2004-2008 Literature. *Molecular Diversity* 2009, 13 (2), 71-193. DOI: 10.1007/s11030-009-9138-8
- (14) Satoshi Horikoshi, N. S., *Microwaves in Nanoparticles Synthesis: Fundamentals and Application*. Wiley-VCH: Weinheim, 2013.
- (15) Mirzaei, A.; Neri, G., Microwave-assisted Synthesis of Metal Oxide Nanostructures for Gas Sensing Application: A review. *Sensors and Actuators B-Chemical* 2016, 237, 749-775.
 DOI: 10.1016/j.snb.2016.06.114

- (16) Balu, A. M.; Hidalgo, J. M.; Campelo, J. M.; Luna, D.; Luque, R.; Marinas, J. M.; Romero, A. A., Microwave Oxidation of Alkenes and Alcohols Using Highly Active and Stable Mesoporous Organotitanium Silicates. *Journal of Molecular Catalysis a-Chemical* 2008, 293 (1-2), 17-24. DOI: 10.1016/j.molcata.2008.06.016
- (17) Balu, A. M.; Dallinger, D.; Obermayer, D.; Campelo, J. M.; Romero, A. A.; Carmona, D.;
 Balas, F.; Yohida, K.; Gai, P. L.; Vargas, C.; Kappe, C. O.; Luque, R., Insights into the
 Microwave-assisted Preparation of Supported Iron Oxide Nanoparticles on Silica-type
 Mesoporous Materials. *Green Chemistry* 2012, 14 (2), 393-402. DOI:
 10.1039/C1GC16119A
- (18) Bermudez, J. M.; Francavilla, M.; Calvo, E. G.; Arenillas, A.; Franchi, M.; Menendez, J. A.; Luque, R., Microwave-induced Low Temperature Pyrolysis of Macroalgae for Unprecedented Hydrogen-enriched Syngas Production. *Rsc Advances* 2014, 4 (72), 38144-38151. DOI: 10.1039/C4RA05372A
- (19) Yepez, A.; De, S.; Climent, M. S.; Romero, A. A.; Luque, R., Microwave-Assisted Conversion of Levulinic Acid to gamma-Valerolactone Using Low-Loaded Supported Iron Oxide Nanoparticles on Porous Silicates. *Applied Sciences-Basel* 2015, 5 (3), 532-543. DOI: 10.3390/app5030532
- (20) Francavilla, M.; Intini, S.; Luchetti, L.; Luque, R., Tunable Microwave-assisted Aqueous Conversion of Seaweed-derived Agarose for the Selective Production of 5-hydroxymethyl Furfural/Levulinic Acid. *Green Chemistry* 2016, 18 (22), 5971-5977. DOI: 10.1039/C6GC02072K
- (21) Park, H. W.; Park, S.; Park, D. R.; Choi, J. H.; Song, I. K., Catalytic Decomposition of Benzyl Phenyl Ether to Aromatics over Cesium-exchanged Heteropolyacid Catalyst. *Korean*

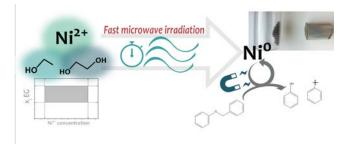
Journal of Chemical Engineering **2011**, 28 (5), 1177-1180. DOI: 10.1007/s11814-010-0491-

- (22) Yoon, J. S.; Lee, Y.; Ryu, J.; Kim, Y. A.; Park, E. D.; Choi, J. W.; Ha, J. M.; Suh, D. J.;
 Lee, H., Production of High Carbon Number Hydrocarbon Fuels from a Lignin-derived
 Alpha-O-4 Phenolic Dimer, Benzyl Phenyl Ether, via Isomerization of Ether to Alcohols on
 High-surface-area silica-alumina Aerogel Catalysts. *Applied Catalysis B-Environmental*2013, 142, 668-676. DOI: 10.1016/j.apcatb.2013.05.039
- (23) Ojeda, M.; Balu, A. M.; Barron, V.; Pineda, A.; Coleto, A. G.; Romero, A. A.; Luque, R., Solventless Mechanochemical Synthesis of Magnetic Functionalized Catalytically Active Mesoporous SBA-15 Nanocomposites. *Journal of Materials Chemistry A* 2014, 2 (2), 387-393. DOI: 10.1039/C3TA13564K
- (24) Miller, S. A.; Bobbitt, J. M.; Leadbeater, N. E., Oxidation of Terminal Diols using an Oxoammonium Salt: a Systematic Study. *Organic & Biomolecular Chemistry* 2017, 15 (13), 2817-2822. DOI: 10.1039/C7OB00039A
- (25) Fievet, F.; Lagier, J. P.; Blin, B.; Beaudoin, B.; Figlarz, M., Homogeneous and Heterogeneous Nucleations in the Polyol Process for the Preparation of Micron and Submicron Size Metal Particles. *Solid State Ionics* **1989**, 32-3, 198-205. DOI: 10.1016/0167-2738(89)90222-1
- (26) Chen, D.; Tang, K. B.; Shen, G. Z.; Sheng, J.; Fang, Z.; Liu, X. M.; Zheng, H. G.; Qian, Y. T., Microwave-assisted Synthesis of Metal Sulfides in Ethylene Glycol. *Materials Chemistry and Physics* 2003, 82 (1), 206-209. DOI: 10.1016/S0254-0584(03)00206-2
- (27) Takahashi, K.; Yokoyama, S.; Matsumoto, T.; Huaman, J. L. C.; Kaneko, H.; Piquemal, J.Y.; Miyamura, H.; Balachandran, J., Towards a Designed Synthesis of Metallic

Nanoparticles in Polyols - Elucidation of the Redox Scheme in a Cobalt-ethylene Glycol System. New *Journal of Chemistry* **2016**, 40 (10), 8632-8642. DOI: 10.1039/C6NJ01738J

(28) Serna, C.J, Morales, M.P. Maghemite (γ-Fe2O3): A Versatile Magnetic Colloidal Material. In Surface and Colloid Science, E. Matijevic, M. Borkovec Eds., Kluwer Academic/PlenumPublishers: New York, 2004.

For Table of Contents Use Only



SYNOPSIS. Nickel nanoparticles were synthesized using a simple and environmentally friendly microwave-assisted method, exhibiting catalytic activity in the hydrogenation of a lignin model compound.