

Article

# Can Control of Glyphosate Susceptible and Resistant *Conyza sumatrensis* Populations Be Dependent on the Herbicide Formulation or Adjuvants?

Candelario Palma-Bautista <sup>1,\*</sup>, Alexandros Tataridas <sup>2</sup>, Panagiotis Kanatas <sup>3</sup>, Ilias S. Travlos <sup>2</sup>, Fernando Bastida <sup>4,\*</sup>, José A. Domínguez-Valenzuela <sup>5</sup> and Rafael De Prado <sup>1</sup>

- <sup>1</sup> Department of Agricultural Chemistry, Edaphology and Microbiology, University of Cordoba, 14071 Cordoba, Spain; qe1pramr@uco.es
- <sup>2</sup> Department of Crop Science, Laboratory of Agronomy, Agricultural University of Athens,
  75 Iera Odos Street, 11855 Athens, Greece; a.tataridas@gmail.com (A.T.); travlos@aua.gr (I.S.T.)
- <sup>3</sup> Agricultural Cooperative of Mesolonghi-Nafpaktia, 30200 Mesolonghi, Greece; pakanatas@gmail.com
- <sup>4</sup> Department of Agroforestry Sciences, University of Huelva, 21819 Huelva, Spain
- <sup>5</sup> Department of Agricultural Parasitology, Chapingo Autonomous University, Texcoco 56230, Mexico; jose\_dv001@yahoo.com.mx
- \* Correspondence: z82pabac@uco.es (C.P.-B.); bastida@uhu.es (F.B.)

Received: 10 September 2020; Accepted: 9 October 2020; Published: 19 October 2020



MDP

Abstract: In this work, we studied the effect of three glyphosate formulations (isopropylamine, ammonium and potassium salts) and two non-ionic adjuvants on the resistance response of two resistant (R1, R2) and one susceptible population of the highly invasive Asteraceae, Conyza sumatrensis, from Southern France vineyards. Only in R1, an amino acid substitution (Pro106Thr) was found in the enzyme 5-enolpyruvylshikimate-3-phosphate synthase (EPSPS). The two adjuvants, in a similar fashion, significantly reduced GR<sub>50</sub> values for every population and glyphosate formulation. Without adjuvants, glyphosate as potassium salt was the only formulation able to significantly reduce the  $GR_{50}$  values of every population. For every population, the two adjuvants improved, indistinguishably, leaf retention of the herbicidal solution and the potassium salt formulation led to the highest retention, both with and without the adjuvant added. Uptake responses paralleled those of retention and adjuvant addition was more effective in increasing foliar uptake of the lower performing formulations (isopropylamine and ammonium salts). The allocation pattern of glyphosate among plant compartments was only dependent on population, with R2 retaining most glyphosate in the treated leaf, clearly suggesting the occurrence of a Non-Target Site Resistance (NTSR) mechanism. Results indicate that control of weed populations possessing NTSR mechanisms of resistance to glyphosate may be improved through adequate selection of formulation and adjuvant use.

Keywords: TSR and NTSR mechanisms; foliar retention; <sup>14</sup>C-glyphosate; absorption; translocation

# 1. Introduction

Glyphosate is a broad-spectrum, foliar, non-selective and systemic herbicide acting as an inhibitor of 5-enolpyruvylshikimate-3-phosphate synthase (EPSPS) [1–3]. EPSPS is an enzyme that plays an important role in the shikimate pathway for the biosynthesis of aromatic amino acids: phenylalanine (Phe), tyrosine (Tyr) and tryptophan (Trp) [4,5]. Following foliar application, this herbicide is absorbed and translocated via the phloem to the apical meristematic tissues [4,6]. This mode of action leads to lethal injuries to susceptible plants [2]. Thus, this herbicide has been successfully and extensively used in a broad range of agricultural and non-agricultural areas both against monocot and dicot weeds [7]. Glyphosate in its various formulations has been continuously applied, especially in recent

decades, in orchards, vineyards, olive groves and cereal fields in many countries of the Mediterranean basin [3,8]. As a weak acid, glyphosate needs to be applied in a form of salt, with the isopropylamine, potassium and ammonium salts among the common formulations [1].

Herbicide efficacy can be significantly enhanced by the addition of adjuvants, leading to increased uptake and translocation of the active ingredient [9]. In relation to targeting efficiency, the addition of adjuvants either in the formulated products or in the tank mixtures has been reported to improve glyphosate absorption and translocation in the plant tissues [1,10]. Surfactants, a common form of adjuvants, increase the deposition and the wetting behavior of the pesticide spray liquid on the leaf tissues, increasing, in this way, the permeability of the active ingredient through the plant surfaces [11].

The overreliance on glyphosate has led to the evolution of resistance in populations of many weed species and, therefore, reduced efficacy of glyphosate-based weed management programs [2,12,13]. Currently, there are 48 unique cases of glyphosate-resistant (GR) weeds globally [14]. The evolution of resistance to glyphosate is the outcome of different mechanisms that do not allow the herbicide to block the shikimate pathway [15,16]. Overall, glyphosate resistance occurs from minor and major GR mechanisms that can be divided into two principal groups: non-target-site resistance (NTSR) and target-site resistance (TSR) mechanisms [5,17–19]. NTSR mechanisms include reduced uptake of the herbicide, diminished translocation to plant tissues, biochemical degradation and metabolism of the herbicide active compound, as well as altered sequestration of glyphosate to vacuoles [12,18]. On the contrary, TSR mechanisms refer to target-site mutations on the EPSPS enzyme, overexpression of ATP-binding cassette (ABC)-type transporters and *EPSPS* gene amplification [12,19, 20]. Reduced translocation of glyphosate has been characterized as the main resistance mechanism in several weed species [6]. There are many reported cases of reduced glyphosate translocation in various weeds, as reviewed by Shaner et al. [21] and Dayan et al. [16].

Glyphosate resistance poses a major threat for integrated management of problematic weeds, such as the species belonging to the genus *Conyza* [12]. *Conyza* species appear in many orchards and perennial crops in Southern Europe [22]. *Conyza sumatrensis* (Retz.) E. Walker and *Conyza canadensis* (L.) Cronq. are two weed species that have evolved resistance to multiple herbicide sites of action, including glyphosate [14,18]. Sumatran Fleabane (*C. sumatrensis*) is an annual dicot species belonging to the family Asteraceae, native to Central and South America and is highly invasive in different warm-temperate and tropical areas of the Old World. High invasiveness is promoted by large achene production and extensive seed dispersal [6,23,24]. This species has previously been reported to evolve both TSR and NTSR mechanisms to EPSPS inhibitors [2]. However, glyphosate remains a very effective tool for the control of Sumatran fleabane [2]. The need for mitigation of glyphosate resistance and better control of this species is imperative.

In this context, the objectives of this study were as follows: (1) to evaluate the efficacy of different glyphosate formulations in the control of glyphosate susceptible and resistant populations of *C. sumatrensis* from vineyards with different records of glyphosate applications, (2) to determine the susceptibility response to glyphosate of fleabane populations when an adjuvant is added to the formulations, and (3) to characterize physical (foliar retention) and physiological (uptake and translocation of [<sup>14</sup>C] glyphosate) factors that could explain the differential sensitivity to glyphosate formulations plus the adjuvants. The main hypothesis of this study was that the type of herbicide formulation and the addition of adjuvants may affect glyphosate retention, uptake and/or translocation in *C. sumatrensis* in a manner dependent on the glyphosate resistance mechanism.

## 2. Materials and Methods

## 2.1. Herbicide and Adjuvant Used

Three different glyphosate formulations were used: Rotundo Green (G1, glyphosate as isopropylamine salt 360 g L<sup>-1</sup>), MON79991 (G2, glyphosate as ammonium salt 720 g L<sup>-1</sup>) and MON79351 (G3, glyphosate as potassium salt 480 g L<sup>-1</sup>).

Two adjuvants have been tested: a non-ionic adjuvant of plant origin based on pine resins (adj1; Retenol, Daymsa Spain), used to decrease the surface tension of droplets and, thus, intended to increase wettability, foliar retention and persistence of the active substances; and a general-purpose adjuvant consisting of a mixture of ethodyl alcohols, polyglycol and aril polyethoxyethanol of non-ionic nature (adj2; INEX-A, COSMOAGRO S.A, Colombia), favoring humidification (penetration) and droplet dispersion. It is a product designed to ensure and/or improve the effectiveness of sprayed agrochemicals where greater humidification and coverage is required. Both adjuvants do not show any phytotoxic activity when they are applied alone on glyphosate resistant or susceptible *C. sumatrensis* plants (data not shown).

## 2.2. Plant Material

Seeds from 25 plants of *C. sumatrensis*, which had survived annual applications of glyphosate ( $3 L ha^{-1}$  of glyphosate as salt isopropylamine  $360 g L^{-1}$ ), were collected from two vineyards in Southern France separated by approximately 100 km and with a different history of glyphosate applications. The first sample (R1) was collected in an old vineyard with 20 years of glyphosate use as the first control agent of *C. sumatrensis*, while the second sample (R2) was collected in an approximately 12 year-old vineyard with 10 years of glyphosate usage. In addition, seeds were collected from 25 plants of a *C. sumatrensis* population from an organic vineyard with only mechanical weed control, located in between the above vineyards. This population was putatively considered as susceptible (S).

During 5 consecutive days, seeds from the R1, R2 and S populations were sown in pots filled with moistened peat and covered with a transparent film. After emergence, seedlings were transplanted into  $21 \times 21 \times 19$  cm pots with a 1:1 (v/v) mixture of peat–sandy soil and placed in a greenhouse at 26 °C/18 °C (day/night), under 16 h photoperiod, 850 µmol m<sup>-2</sup> s<sup>-1</sup> photosynthetic photon flux density and 80% relative humidity. For each population, four same-age seedlings, equidistantly arranged, were placed per pot.

#### 2.3. Investigating Molecular EPSPS

Samples of 100 mg of young leaves of *C. sumatrensis* R1, R2 and S populations were used to obtain total RNA using TRIzol reagent (Invitrogen, Carlsbad, CA, USA) according to the manufacturer's instructions. RNA was purified with TURBO DNase (RNase-Free; Ambion, Warrington, UK) and stored at -80 °C [2]. Complimentary DNA was obtained from 2 µg of total RNA following the methodology described by González-Torralva et al. [6] and Amaro-Blanco et al. [2]. For *C. sumatransis*, the primers were designed based on the EPSPS2 gene sequence: F3-EPSPS2 (5'-TCTAAAGCTCCAGAAGAAATTGTG-3') and R3-EPSPS2 (5'-GAAACCCCAAACCGTYCC-3'). PCR products were sequenced (STAB VIDA, Caparica, Portugal) searching for mutations at positions 102, 103 and 106, which are commonly reported for this species [6,25].

## 2.4. Dose–Response Assays

Herbicide treatments were applied at the rosette stage (Bundesanstalt Bundessortenamt und Chemische Industrie (BBCH) 16–18) [26]. Glyphosate formulations with or without adjuvant added (adj1 at 2 mL L<sup>-1</sup> and adj2 at 4 mL L<sup>-1</sup>) were applied within a laboratory chamber (SBS-060 De Vries Manufacturing, Hollandale, MN) equipped with 8002 flat fan nozzles delivering 200 L ha<sup>-1</sup> at 250 kPa at 50 cm height. The following glyphosate rates were used: 0, 31.25, 62.50, 125, 250, 500, 1000, 2000, and 4000 g ae ha<sup>-1</sup>. Two pots (i.e., two sets of four seedlings) per population were subjected to each treatment and the treatment order in the chamber was randomized. Due to differences in emergence date, plant size slightly differed between pots, so pots were grouped according to plant age (plant-size groups) in order to assure that plants of every size group received the full series of glyphosate rates. Dry weight was individually measured for the aboveground parts of R1, R2 and S plants 21 days after application.

#### 2.5. Spray Retention Assays

The methodology described by Gauvrit [27] was followed. *C. sumatrensis* (R1, R2 and S populations) plants at the rosette stage (BBCH 16–18) were sprayed with individual glyphosate formulations (G1, G2 and G3) with or without adjuvants (adj1 at 2 mL L<sup>-1</sup> and adj2 at 4 mL L<sup>-1</sup>) using the spray chamber as described above. Treatment solutions contained glyphosate formulations at 360 g ae ha<sup>-1</sup> in a volume of 200 L with 100 mg L<sup>-1</sup> of Na-fluorescein. After the solution had dried on the foliage, one randomly selected plant per pot was cut off at ground level and immersed for 30 s in 50 mL of 5 mM NaOH. Readings were made with a spectrofluorometer at 490/510 nm. Plants were then placed at 80 °C for 48 h to register dry matter. Five replications were used for each treatment.

## 2.6. <sup>14</sup>C-Glyphosate Absorption and Translocation

The methodology described by Amaro-Blanco et al. [2], with some modifications, was followed. Three glyphosate formulations (G1, G2 and G3) with or without adjuvants (adj1 at 2 mL  $L^{-1}$  and adj2 at 4 mL  $L^{-1}$ ), at the rate of 360 g ae ha<sup>-1</sup> and in a volume of 200 L, were mixed with radiolabeled <sup>14</sup>C-glyphosate to obtain a solution with an activity of 0.834 kBq  $\mu$ L<sup>-1</sup>. The R1, R2 and S plants were treated with the radiolabeled solution when they reached the 4-6 leaf stage, by applying one droplet of 1.0 µL on the third leaf of one randomly selected plant per pot. Plants were kept outside the growth chamber until droplets dried on the leaf surface, then they were returned to the chamber. At different time intervals after application (24, 48, 72 or 96 h), the treated leaf was washed in batches with 3 mL of a water: acetone solution (9:1 v/v) in order to quantify the unabsorbed <sup>14</sup>C-glyphosate. Then, 7 mL of scintillation liquid was added to each rinse, and the radioactivity measured by liquid scintillation spectrometry using a Scintillation Counter LS 6500 (Beckman Coulter, Brea, CA, USA) instrument. Finally, the plant was divided into treated leaf, rest of shoot and roots, and placed into cellulose cones. After cellulose cones with the different fresh tissues were dried at 60 °C for 72 h, samples were combusted in a biological sample oxidizer (307, PerkinElmer, Waltham, MA, USA). The <sup>14</sup>CO<sub>2</sub> was trapped and mixed with 18 mL of a 9:9 v/v mixture of Carbo-Sorb<sup>®</sup> E and Permaf1uor<sup>®</sup> (PerkinElmer), then quantified by liquid scintillation spectrometry as described above. The experiment was arranged in a completely randomized design with three replicates.

#### 2.7. Data Analysis

The effects of *C. sumatrensis* population, glyphosate formulation and adjuvant type on  $GR_{50}$  values (i.e., treatment doses causing 50% reduction in growth) were tested using a non-linear mixed-effects model based on the following log-logistic curve:

$$fw = fwc/[1 + exp(b(log(x) - e))]$$
(1)

where fw is the mean above ground fresh weight (g) per plant in each treated pot; fwc is the above ground fresh weight (g) of untreated plants, estimated as the mean value of the eight untreated plants within each plant-size group; x (explanatory variable) is the herbicide rate; and b and e are parameters. Parameter b is directly related to the slope around the inflection point and parameter e is the natural logarithm of GR<sub>50</sub>. Population, glyphosate formulation and adjuvant type were included as fixed effects. An additional fixed factor, weight of untreated plants (fwc), which varied according to plant-size group, was included as a covariate. Plant-size group and pot replicate within each plant-size group were included as random factors. Initially, a maximal model was fitted, explaining parameters b and e according to all of the fixed factors, their interactions and the random factors. A model simplification procedure was thereafter carried out to establish the optimal model structure. Non-significant fixed terms, starting with interactions, of models fitted by maximum likelihood were dropped one at a time. Highly correlated random effects were also removed [28]. Each simpler model was compared with the previous model using the likelihood ratio test (LRT). When two levels of a fixed factor did not differ statistically, they were grouped together. The model reduction process stopped

when the LRT indicated a significant departure in likelihood from the previous model. Parameters of the final, minimal adequate model were then estimated by restricted maximum likelihood. Normality and homogeneity of residuals were explored graphically, and assumptions were met in the final model (Supplementary Material). Analyses were performed using the package nlme (Linear and Nonlinear Mixed Effects Models) [29] for the statistical environment R (R 3.4.3) [30].

The effects of population, glyphosate formulation and adjuvant on leaf retention of spraying solution in *C. sumatrensis* leaves and of post-treatment time, population, glyphosate formulation and adjuvant on leaf uptake of <sup>14</sup>C-glyphosate were tested in R using analysis of variance (ANOVA). For leaf retention, no transformation of the response variable was needed to satisfy the assumption of normality of residuals. However, to meet assumptions of homogeneity of variance and normality of residuals, percentage uptake was arcsine-square root transformed and post-treatment time was log transformed. For each analysis, a simplification procedure of the complete model associated to the full factorial design was carried out by progressively dropping non-significant terms, starting with higher order interactions, and testing every reduced model for loss of explanatory power using an F test. When two levels of a factor did not differ statistically, they were grouped together. When significant interactions were retained in final, most adequate models, one-way ANOVA or the Kruskal-Wallis test, depending on normality or lack of normality of residuals, respectively, were performed to compare levels of a factor at particular levels of interacting factors. When significance was declared, post hoc level separation was done either using contrasts (one-way ANOVA) or using the Wilcoxon test with Bonferroni correction to adjust for multiple comparisons (Kruskal-Wallis test).

The effects of *C. sumatrensis* population, glyphosate formulation and adjuvant type on translocation of the absorbed <sup>14</sup>C-glyphosate from the treated leaf to the remaining shoot and roots at 96 h after treatment were analyzed in R using multivariate ANOVA (MANOVA). A multivariate response variable including percentage glyphosate remaining in the treated leaf and translocated to shoot and roots was defined as a measure of allocation of glyphosate among plant compartments. Percentage data were arcsine-square root transformed to meet the assumption of homogeneity of variance. As above, a simplification procedure starting with the complete model based on the initial full factorial design was carried out to select the minimal adequate model. The method based on the Pillai's trace statistic was used for testing for significant effects.

## 3. Results

## 3.1. Investigating Molecular EPSPS

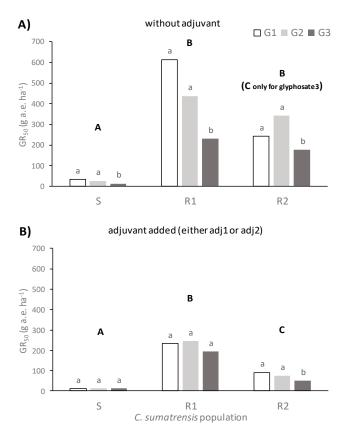
*EPSPS* gene sequencing did not show any amino acid substitution at the Thr102lle, Ala103Val and Pro106Ser positions in R2 and S populations. However, in R1 plants, the amino acid substitution Pro106Thr was found (Figure 1).

Amino acid location	100	101	102	103	104	105	106	107	108	109	110	111
Consensus sequence	Ala	Gly	Thr	Ala	Met	Arg	Pro	Leu	Thr	Ala	Ala	Val
	Α	G	Т	Α	М	R	Р	L	Т	Α	Α	V
Conyza sumatrensis (AAY40474.1)	Α	G	Т	Α	М	R	Р	L	Т	Α	Α	V
C. sumatrensis R1	Α	G	Т	Α	М	R	<u>T</u>	L	Т	Α	Α	V
C. sumatrensis R2	Α	G	Т	Α	М	R	Р	L	Т	Α	Α	V
C. sumatrensis S	Α	G	Т	Α	М	R	Р	L	Т	Α	Α	V
Amaranthus hybridus (MG595179.1)	А	G	Ī	<u>V</u>	М	R	<u>S</u>	L	Т	А	Α	V

**Figure 1.** Partial sequence of 5-enolpyruvylshikimate-3-phosphate synthase (EPSPS) DNA isolated from the R1, R2 and S populations of *C. sumatrensis* and compared with *Amaranthus hybridus* R-glyphosate.

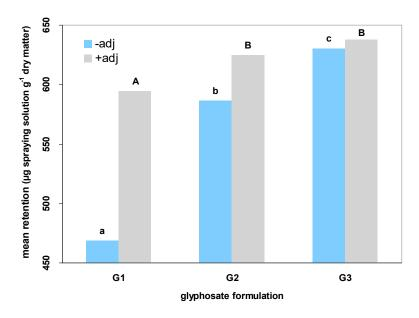
#### 3.2. Dose–Response Assays

The minimal adequate nlme model based on the log-logistic curve retained significant effects of population, glyphosate formulation, adjuvant addition and different interactions between these factors (Supplementary material 1). No significant differences between adj1 and adj2 were apparent and, thus, they were grouped together so that the fixed factor adjuvant finally consisted of two levels, not adjuvant vs. adjuvant addition. The effect of dry weight of untreated plants (fwc) was also non-significant, so this covariate was not included in the final model. Adjuvant addition significantly reduced GR50 values for every *C. sumatrensis* population and glyphosate formulation (Figure 2). Differential susceptibility to herbicidal treatments was clearly apparent among populations. The susceptible population showed the lowest  $GR_{50}$  values, reaching at most 33 and 13 g as  $ha^{-1}$ , depending on the absence or presence of adjuvant, respectively (Figure 2). These values were significantly lower than the corresponding R1 and R2 populations, which were at least 229 and 177 g as  $ha^{-1}$  in the absence of adjuvant, or 194 and 50 g ae ha<sup>-1</sup> after adjuvant addition, respectively. After adding adjuvant, GR<sub>50</sub> values exhibited by population R1 were significantly higher than those of population R2, irrespective of glyphosate formulation. In the absence of adjuvant, however, only G3 significantly lowered the GR<sub>50</sub> of the R2 population compared to R1 (Figure 2A). In fact, without adjuvant, glyphosate as potassium salt was the only formulation able to significantly reduce the  $GR_{50}$  values of every population. In the presence of adjuvant, this significant effect of G3 was only observed for population R2 (Figure 2B).



**Figure 2.** Effects of *C. sumatrensis* population, glyphosate formulation and adjuvant addition on  $GR_{50}$  values according to the minimal adequate non-linear mixed-effects model based on a log-logistic dose–response curve with no adjuvant added (**A**) and after addition of adjuvant (**B**), either adj1 or adj2. Adjuvant addition significantly reduced  $GR_{50}$  values for every population and glyphosate formulation. For each panel and population,  $GR_{50}$  values for the glyphosate formulations with the same lower-case letter did not differ statistically. Different upper-case letters within each panel indicate significant differences among populations.

The three *C. sumatrensis* populations tested did not differ in leaf retention of the spraying solution. However, the effects of glyphosate formulation and adjuvant addition were significant. The analysis showed that the two adjuvants tested improved, indistinguishably, leaf retention of the herbicidal solution, with this effect being dependent on the formulation (significant adjuvant x formulation interaction; Figure 3) (Supplementary material 2). Formulation G3 led to the highest retention both with or without adjuvant added and only formulation G2 in the presence of adjuvant was able to retain in the leaves a comparable amount of spraying solution (Figure 3).



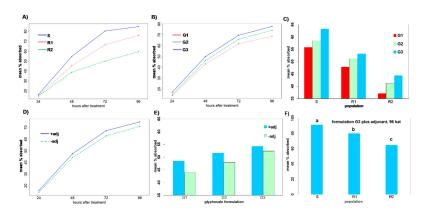
**Figure 3.** Interaction plot showing mean retention of spraying solution on *C. sumatrensis* leaves according to glyphosate formulation both in the absence or after addition of adjuvant (either adj1 or adj2). Within each adjuvant level, different letters indicate significant differences between formulations according to a Kruskal–Wallis test and post hoc level comparisons based on a Wilcoxon test with Bonferroni correction for multiple testing (adjuvant addition, +adj) or to a one-way ANOVA using contrasts for level comparisons (absence of adjuvant, –adj).

#### 3.4. Glyphosate Uptake

The minimal adequate model associated with the ANOVA (Supplementary material 3) explaining glyphosate uptake retained all the main explanatory factors and interactions involving time in hours after treatment (HAT) with each of the remaining factors, and of population and adjuvant with formulation (Figure 4). The three populations significantly differed in glyphosate uptake, ranking in the order S > R1 > R2 (Figure 4A). After 96 h, and over formulations and adjuvants, plants of these populations had absorbed 85.0%, 76.1% and 59.6% of applied glyphosate, respectively (Figure 4A).

A significant effect of formulation was also evident, with formulation G3 resulting in higher leaf glyphosate uptake than G2, whereas G1 led to the lower uptake (77.8%, 74.2% and 68.7%) after 96 h over populations and adjuvant types, respectively (Figure 4B). However, the uptake response for the different formulations depended on population, with population S appearing to be particularly responsive to formulation G3 (Figure 4C).

The two tested adjuvants significantly improved glyphosate uptake over all formulations and populations, and they were non-significantly different in their effects. Overall, 96 HAT, both of the two adjuvants had increased glyphosate uptake by 4% compared to no adjuvant addition (Figure 4D).

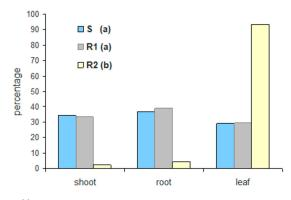


**Figure 4.** Effect of Hours After Treatment (HAT), C. sumatrensis population, glyphosate formulation and adjuvant treatment on leaf uptake of 14C-glyphosate. Plots of interactions retained in the minimal adequate model based on ANOVA are shown (**A–F**). (**A–C**) interactions involving HAT, population and formulation; (**D**,**E**) interactions of adjuvant with HAT and with formulation; (**F**) glyphosate uptake at 96 HAT using formulation G3 with adjuvant added, according to population. Different letters in F indicate significant differences according to a Kruskal–Wallis test followed by pairwise comparisons using the Wilcoxon test with Bonferroni correction for multiple testing. For adjuvant type: +adj, adjuvant added, either adj1 or adj2; -adj, without adjuvant.

Addition of adjuvant was more effective in increasing glyphosate uptake for lower performing formulations (G1 and G2) than for G3 (Figure 4E). For the most effective treatment (i.e., formulation G3 plus adjuvant), significant differences in glyphosate uptake were found among populations at 96 HAT, with populations S, R1 and R2 absorbing 91.0%, 79.8% and 64.6% of glyphosate, respectively (Figure 4F).

#### 3.5. Glyphosate Translocation

The MANOVA testing effects of population, glyphosate formulation and adjuvant type on the allocation pattern of <sup>14</sup>C-glyphosate between the treated leaf, the remaining shoot and roots 96 HAT clearly indicated that only the effect of population was significant (Supplementary material 4). Plants of populations S and R1 exhibited a similar distribution pattern with every plant compartment allocating <sup>14</sup>C-glyphosate one third of the absorbed glyphosate (Figure 5). In clear contrast, plants of population R2 retained most of the glyphosate in the treated leaf (93.3%), thus translocating low amounts (<5.0%) to the remaining shoot and roots (Figure 5).



**Figure 5.** Allocation (%) of <sup>14</sup>C-glyphosate among the remaining shoot, root and the treated leaf 96 HAT in plants of the three *C. sumatrensis* populations tested. Different letters indicate statistically different allocation patterns according to a MANOVA.

#### 4. Discussion

*C. sumatrensis* infestations concern farmers, advisors, plant protection companies and policy makers, because worldwide this species has evolved resistance to herbicides of many different modes of action, such as photosystem II (PSI) electron diverters, acetolactate synthase (ALS) inhibitors, protoporphyrinogen oxidase (PPO) inhibitors, synthetic auxins and EPSPS inhibitors, leading to common treatment failures [14]. The recent herbicide resistance cases in Sumatran fleabane are ever-increasing, with the species demonstrating high levels of resistance to active ingredients such as paraquat [31] and glyphosate [5]. Thus, extensive research should be conducted regarding alternatives and additives to glyphosate in order to moderate glyphosate resistance evolution in *C. sumatrensis* as in other noxious weeds.

The proper use of adjuvants is imperative in cases of glyphosate applications, since they reduce the surface tension of the spray liquid and may improve the efficacy of the treatments [32]. Sumatran fleabane has been reported to be more sensitive to glyphosate in earlier rather than more advanced growth stages, due to altered morphological characteristics of the leaf tissues and subsequently lower deposition of the herbicide [13,31,32]. The dose–response assays in the present study revealed that the susceptibility of *C. sumatrensis* to herbicidal treatments at the rosette stage (BBCH 16–18) varied among populations and depended on the glyphosate formulation and the addition of adjuvants. In general terms, the S population exhibited significantly lower GR<sub>50</sub> values than the two resistant populations studied. This result was a primary indicator that there was not any TSR or NTSR mechanism on this population. On the contrary, the R1 population was approximately 14-fold and the R2 population approximately 4-fold more resistant than the S population in the presence of adjuvants and the glyphosate formulated as potassium salt in terms of GR<sub>50</sub> values. In the absence of adjuvants, these resistance index (RI) values were even greater (Figure 2, Supplementary Material).

The outcomes of this study were in line with previous research by Amaro-Blanco et al. [2], who found that the  $GR_{50}$  value of a glyphosate resistant *C. sumatrensis* population from citrus orchards in Spain was 7-fold greater compared to a susceptible population when plants were sprayed with glyphosate as isopropylamine salt, a value in between the RI we have found in the studied populations in this work. Palma-Bautista et al. [3] also revealed a RI value of about 5.5 for a resistant Sumatran fleabane population from citrus orchard following dose–response assays with glyphosate as potassium salt (Roundup Energy 450 g ae L<sup>-1</sup>). However, a Sumatran fleabane population from vineyards was about 20-fold more resistant to glyphosate as potassium salt than a susceptible population in terms of dry weight reduction [5]. The results found in the present study indicate that the addition of an adjuvant can significantly reduce  $GR_{50}$  values in resistant *C. sumatrensis*, irrespective of the glyphosate formulation. This advantage of adjuvant use demonstrates that costs of herbicide treatments can be significantly reduced, avoiding the increase in herbicide rates for the control of weeds such as those belonging to the genus *Conyza* [7].

*C. sumatrensis* has been reported to exhibit both TSR and NTSR mechanisms [2]. In order to identify possible resistance mechanisms among the surveyed populations and quantify the effect of adjuvants in glyphosate formulations, further analyses were carried out. The herbicide efficacy can be described by spray retention, an important parameter that quantifies the amount of herbicide that penetrates the plant tissues [22]. According to the results of the present study, glyphosate as potassium salt leads to high amounts of herbicide retained on leaf surfaces. The penetration into the tissues is strongly affected by the salt form of the formulated product [1]. Thus, glyphosate as isopropylamine salt seems to be quite ineffective to achieve high retention of the active ingredient on *C. sumatrensis* leaves. However, the addition of adjuvants may improve spray retention even if formulated products are "weak" (Figure 3), thus constituting a useful tool for the prevention of herbicide treatment failures.

Regarding glyphosate uptake, the three populations significantly differed at all measured timings, implying that there are different resistance mechanisms. The maximum glyphosate uptake was observed at 96 HAT in all populations, with the susceptible population showing 11.7% and 42.6% greater uptake than the putative resistant populations R1 and R2, respectively (Figure 4A). This result is in agreement

with the findings by Amaro-Blanco et al. [2], who noticed that a glyphosate susceptible Sumatran fleabane population exhibited 24% more uptake than a resistant population, which demonstrated both TSR and NTSR mechanisms 96 HAT. The R1 population had been found to exhibit a TSR mechanism to glyphosate based on an amino acid substitution Pro106Thr, the most common single mutation in the *EPSPS* gene [2], absorbing lower amounts of glyphosate and performing moderately concerning the different salt formulations of glyphosate. However, the allocation pattern of glyphosate among the treated leaf, the remaining shoots and the roots revealed that the active ingredient was highly translocated throughout the plant. On the contrary, González-Torralva et al. [6] showed that a resistant Sumatran fleabane population exhibiting a Pro182Thr mutation retained about 61% of glyphosate in the treated leaf and only 39% was translocated in other organs. The R2 population was found to exhibit the lowest uptake and performed poorly even when glyphosate was applied on plants in the most effective formulation (G3). This result, in conjunction with the low translocation of glyphosate to shoots and roots (Figure 5), clearly suggests that an NTSR mechanism to glyphosate exhibits in this population. The low translocation of glyphosate measured in this study is in full accordance with the results of Amaro-Blanco et al. [2], who observed that about 86% of glyphosate remained in the treated leaf 96 HAT in a resistant population of *C. sumatrensis*.

According to the results of our study, the addition of adjuvants improves the efficacy of glyphosate-based products against *C. sumatrensis*, especially for populations that do not exhibit NTSR or TSR mechanisms. These additives (either the non-ionic product of plant origin Retenol or the non-ionic INEX-A) increased foliar retention and glyphosate absorption in all surveyed formulations, leading to lower GR<sub>50</sub> values for all populations of Sumatran fleabane and subsequently to higher application effectiveness.

It is widely acceptable that the efficient control of weed populations that possess non-target site resistance mechanisms to glyphosate, such as reduced translocation of the active ingredient, may be surpassed by the utilization of adjuvants. Nevertheless, the use of additives in formulated products against species exhibiting TSR mechanisms is not useful as, ultimately, there is no union with EPSPS.

Our results demonstrate that glyphosate, when appropriately formulated, remains a highly effective tool against noxious weeds such as *C. sumatrensis*. However, the glyphosate resistance evolution rates should concern all stakeholders who are involved in integrated weed management schemes. The proper identification of glyphosate resistance mechanisms is imperative and acts as a driver for future research [12]. The mitigation of herbicide resistance is a challenge for the sustainability of farming systems and should be based in innovative tank mixtures with chemical products with different modes of action [5], novel integrated weed management tools, such as cover crops [33], and modern cultivation techniques, such as false and stale seedbed [34].

**Supplementary Materials:** The following are available online at http://www.mdpi.com/2073-4395/10/10/1599/ s1, Supplementary Material 1: Dose–response assays, Supplementary Material 2: ANOVA tables of foliar retention of spraying solution, Supplementary Material 3: Glyphosate uptake, Supplementary Material 4: Glyphosate translocation.

Author Contributions: Conceptualization, R.D.P.; methodology, C.P.-B.; validation, P.K., I.S.T., F.B., J.A.D.-V. and R.D.P.; formal analysis, F.B.; investigation, C.P.-B. and R.D.P.; data curation, I.S.T., F.B., J.A.D.-V. and R.D.P.; writing—original draft preparation, C.P.-B., A.T., P.K., F.B. and R.D.P.; writing—review and editing, C.P.-B., A.T., P.K., I.S.T., F.B., J.A.D.-V. and R.D.P.; to usualization, C.P.-B., A.T. and F.B.; project administration, R.D.P.; funding acquisition, R.D.P. All authors have read and agreed to the published version of the manuscript.

**Funding:** This work was funded by the Asociación de Agroquímicos y Medioambiente (Cordoba, Spain) and Bayer CropScience (Brussels, Belgium).

**Conflicts of Interest:** The authors declare no conflict of interest. The funders had no role in the design of the study; in the collection, analyses, or interpretation of data; in the writing of the manuscript, or in the decision to publish the results.

## References

- 1. Travlos, I.; Cheimona, N.; Bilalis, D. Glyphosate Efficacy of Different Salt Formulations and Adjuvant Additives on Various Weeds. *Agronomy* **2017**, *7*, 60. [CrossRef]
- 2. Amaro-Blanco, I.; Fernández-Moreno, P.T.; Osuna-Ruiz, M.D.; Bastida, F.; De Prado, R. Mechanisms of glyphosate resistance and response to alternative herbicide-based management in populations of the three *Conyza* species introduced in southern Spain. *Pest Manag. Sci.* **2018**, *74*, 1925–1937. [CrossRef]
- Palma-Bautista, C.; Alcántara-de la Cruz, R.; Rojano-Delgado, A.M.; Dellaferrera, I.; Domínguez-Martínez, P.A.; De Prado, R. Low temperatures enhance the absorption and translocation of <sup>14</sup>C-glyphosate in glyphosate-resistant *Conyza sumatrensis*. J. Plant Physiol. 2019, 240, 153009. [CrossRef] [PubMed]
- 4. Rojano-Delgado, A.M.; Travlos, I.S.; De Prado, R. Why are some weeds glyphosate tolerant? The case of fabaceae weeds. In *Weed and Pest Control: Molecular Biology, Practices and Environmental Impact*; Travlos, I.S., Bilalis, D., Chachalis, D., Eds.; Hauppauge: New York, NY, USA, 2016; pp. 99–112.
- 5. Tahmasebi, B.K.; Alebrahim, M.T.; Roldán-Gómez, R.A.; da Silveira, H.M.; de Carvalho, L.B.; Alcántara-de la Cruz, R.; De Prado, R. Effectiveness of alternative herbicides on three *Conyza* species from Europe with and without glyphosate resistance. *Crop Prot.* **2018**, *112*, 350–355. [CrossRef]
- 6. González-Torralva, F.; Gil-Humanes, J.; Barro, F.; Domínguez-Valenzuela, J.A.; De Prado, R. First evidence for a target site mutation in the *EPSPS2* gene in glyphosate-resistant Sumatran fleabane from citrus orchards. *Agron. Sustain. Dev.* **2014**, *34*, 553–560. [CrossRef]
- Palma-Bautista, C.; Vazquez-Garcia, J.G.; Travlos, I.; Tataridas, A.; Kanatas, P.; Domínguez-Valenzuela, J.A.; De Prado, R. Effect of Adjuvant on Glyphosate Effectiveness, Retention, Absorption and Translocation in *Lolium rigidum* and *Conyza canadensis*. *Plants* 2020, *9*, 297. [CrossRef] [PubMed]
- 8. Vázquez-García, J.G.; Castro, P.; Torra, J.; Alcántara-De la Cruz, R.; de Prado, R. Resistance evolution to EPSPS inhibiting herbicides in false barley (*Hordeum murinum*) harvested in Southern Spain. *Agronomy* **2020**, *10*, 992. [CrossRef]
- Li, H.; Travlos, I.; Qi, L.; Kanatas, P.; Wang, P. Optimization of herbicide use: Study on spreading and evaporation characteristics of glyphosate-organic silicone mixture droplets on weed leaves. *Agronomy* 2019, 9, 547. [CrossRef]
- 10. Leaper, C.; Holloway, P.J. Adjuvants and glyphosate activity. Pest Manag. Sci. 2000, 56, 313–319. [CrossRef]
- 11. Räsch, A.; Hunsche, M.; Mail, M.; Burkhardt, J.; Noga, G.; Pariyar, S. Agricultural adjuvants may impair leaf transpiration and photosynthetic activity. *Plant Physiol. Biochem.* **2018**, *132*, 229–237. [CrossRef]
- Tani, E.; Chachalis, D.; Travlos, I.S.; Bilalis, D. Environmental conditions influence induction of key ABC-Transporter genes affecting glyphosate resistance mechanism in *Conyza canadensis*. *Int. J. Mol. Sci.* 2016, 17, 342. [CrossRef]
- 13. İnci, D.; Galvin, L.; Al-Khatib, K.; Uludağ, A. Sumatran fleabane (*Conyza sumatrensis*) resistance to glyphosate in peach orchards in Turkey. *HortScience* **2019**, *54*, 873–879. [CrossRef]
- 14. Heap, I. The International Survey of Herbicide Resistant Weeds. Available online: www.weedscience.org (accessed on 15 August 2020).
- 15. González-Torralva, F.; Rojano-Delgado, A.M.; de Luque Castro, M.D.; Mülleder, N.; De Prado, R. Two non-target mechanisms are involved in glyphosate-resistant horseweed (*Conyza canadensis* L. Cronq.) biotypes. *J. Plant Physiol.* **2012**, *169*, 1673–1679. [CrossRef] [PubMed]
- Dayan, F.E.; Barker, A.; Bough, R.; Ortiz, M.; Takano, H.; Duke, S.O. *Herbicide Mechanisms of Action and Resistance*, 3rd ed.; Moo-Young, M., Ed.; Elsevier: Pergamon, Turkey; Oxford, UK, 2019; Volume 4, ISBN 9780444640475.
- Santos, G.; Oliveira, R.S.; Constantin, J.; Constantin Francischini, A.; Machado, M.F.P.S.; Mangolin, C.A.; Nakajima, J.N. *Conyza sumatrensis*: A new weed species resistant to glyphosate in the Americas. *Weed Biol. Manag.* 2014, 14, 106–114. [CrossRef]
- 18. Kleinman, Z.; Rubin, B. Non-target-site glyphosate resistance in *Conyza bonariensis* is based on modified subcellular distribution of the herbicide. *Pest Manag. Sci.* **2017**, *73*, 246–253. [CrossRef]
- 19. Gaines, T.A.; Duke, S.O.; Morran, S.; Rigon, C.A.G.; Tranel, P.J.; Küpper, A.; Dayan, F.E. Mechanisms of evolved herbicide resistance. *J. Biol. Chem.* **2020**, *295*, 10307–10330. [CrossRef]

- de Pinho, C.F.; Lourenço Leal, J.F.; dos Santos Souza, A.; de Oliveira, G.F.P.B.; de Oliveira, C.; Langaro, A.C.; Lopes Machado, A.F.; Christoffoleti, P.J.; Saes Zobiole, L.H. First evidence of multiple resistance of Sumatran Fleabane (*Conyza sumatrensis* (Retz.) E.Walker) to five- mode-of-action herbicides. *Aust. J. Crop Sci.* 2019, 13, 1688–1697. [CrossRef]
- 21. Shaner, D.L.; Lindenmeyer, R.B.; Ostlie, M.H. What have the mechanisms of resistance to glyphosate taught us? *Pest Manag. Sci.* 2012, *68*, 3–9. [CrossRef]
- 22. González-Torralva, F.; Cruz-Hipolito, H.; Bastida, F.; Mülleder, N.; Smeda, R.J.; De Prado, R. Differential Susceptibility to Glyphosate among the *Conyza* Weed Species in Spain. *J. Agric. Food Chem.* **2010**, *58*, 4361–4366. [CrossRef] [PubMed]
- 23. Hao, J.H.; Qiang, S.; Liu, Q.Q.; Cao, F. Reproductive traits associated with invasiveness in *Conyza sumatrensis*. *J. Syst. Evol.* **2009**, 47, 245–254. [CrossRef]
- 24. Rasool, N.; Reshi, Z.A.; Khasa, D.P.; Roshan, M.; Shah, M.A. Invasion by *Conyza sumatrensis* alters soil microbial community structure in urban ecosystems. *Ecol. Process.* **2016**, *5*, 1–10. [CrossRef]
- 25. García, M.J.; Palma-Bautista, C.; Rojano-Delgado, A.M.; Bracamonte, E.; Portugal, J.; Alcántara-de la Cruz, R.; De Prado, R. The Triple Amino Acid Substitution TAP-IVS in the EPSPS Gene Confers High Glyphosate Resistance to the Superweed *Amaranthus hybridus*. *Int. J. Mol. Sci.* **2019**, *20*, 2396. [CrossRef] [PubMed]
- Hess, M.; Barralis, G.; Bleiholder, H.; Buhr, L.; Eggers, T.; Hack, H.; Stauss, R. Use of the extended BBCH scale—General for the descriptions of the growth stages of mono- and dicotyledonous weed species. *Weed Res.* 1997, *37*, 433–441. [CrossRef]
- 27. Gauvrit, C. Glyphosate Response to Calcium, Ethoxylated Amine Surfactant, and Ammonium Sulfate 1. *Weed Technol.* **2003**, *17*, 799–804. [CrossRef]
- 28. Pinheiro, J. Model building using covariates in nonlinear mixed-effects models. J. Soc. Fr. Stat. 2002, 143, 79–101.
- 29. Pinheiro, J.; Bates, D. Nlme: Linear and Nonlinear Mixed Effects Models. Available online: https://cran.rproject.org/package=nlme (accessed on 10 August 2020).
- 30. R Core Team. A Language and Environment for Statistical Computing. Available online: https://www.r-project.org/ (accessed on 8 August 2020).
- 31. Zobiole, L.H.S.; Krenchinski, F.H.; Moratelli, G.; Costa, N.V. Sumatran fleabane control using glyphosate in association with halauxifen-methyl formulations. *Planta Daninha* **2018**, *36*, e018178778. [CrossRef]
- 32. Castro, E.B.; Carbonari, C.A.; Velini, E.D.; Gomes, G.L.G.C.; Belapart, D. Influence of adjuvants on the surface tension, deposition and effectiveness of herbicides on fleabane plants. *Planta Daninha* **2018**, *36*. [CrossRef]
- Marochi, A.; Ferreira, A.; Takano, H.K.; Oliveira Junior, R.S.; Ovejero, R.F.L. Managing glyphosate-resistant weeds with cover crop associated with herbicide rotation and mixture. *Cienc. Agrotecnol.* 2018, 42, 381–394. [CrossRef]
- 34. Kanatas, P.J.; Travlos, I.S.; Gazoulis, J.; Antonopoulos, N.; Tsekoura, A.; Tataridas, A.; Zannopoulos, S. The combined effects of false seedbed technique, post-emergence chemical control and cultivar on weed management and yield of barley in Greece. *Phytoparasitica* **2020**, *48*, 131–143. [CrossRef]

**Publisher's Note:** MDPI stays neutral with regard to jurisdictional claims in published maps and institutional affiliations.



© 2020 by the authors. Licensee MDPI, Basel, Switzerland. This article is an open access article distributed under the terms and conditions of the Creative Commons Attribution (CC BY) license (http://creativecommons.org/licenses/by/4.0/).